















PUZZLE MADNESS

Daily Large Train Tracks Puzzle for Wednesday 31st January 2024

2	5	6	6	9	10	3	2	1	9	7	5	
												4
												6
												5
												8
												7
												6
												8
												7
												2
												4
												4
												4