












PUZZLE MADNESS

Daily Large Train Tracks Puzzle for Saturday 10th February 2024

2	7	8	5	5	3	8	6	5	7	5		
												2
												6
												6
												7
												7
												6
												3
												6
												4
												5
												6
												3