















PUZZLE MADNESS

Daily Large Train Tracks Puzzle for Tuesday 14th May 2024

1	6	7	9	6	7	4	3	3	4	5	
											3
											3
											4
											5
											8
											7
											6
											6
											5
											4
											4
											4