




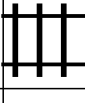










# PUZZLE MADNESS

Daily Large Train Tracks Puzzle for Tuesday 18th June 2024

5	5	8	9	4	4	4	5	5	3	4	5	
												1
												3
												2
												3
												8
												11
												5
												10
												7
												7
												4