
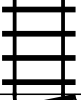













PUZZLE MADNESS

Daily Large Train Tracks Puzzle for Monday 24th June 2024

2 5 3 7 3 5 3 7 5 7 10 3

												3
												6
												8
												5
												2
												2
												7
												6
												5
												7
												9