




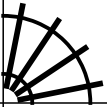
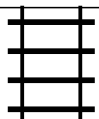




PUZZLE MADNESS

Daily Medium Train Tracks Puzzle for Saturday 12th June 2010

4 5 4 3 4 2 4 6 5

4
3
4
4
8
6
5
2
1