


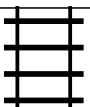



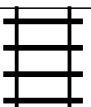




PUZZLE MADNESS

Daily Medium Train Tracks Puzzle for Saturday 22nd December 2012

5 5 5 4 7 4 2 7 6 2

										3
										8
										5
										4
										4
										5
										5
										6
										6
										1