
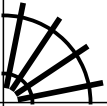
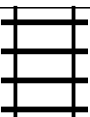
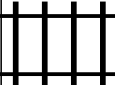
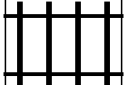
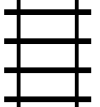





PUZZLE MADNESS

Daily Medium Train Tracks Puzzle for Tuesday 25th June 2013

2	4	7	4	1	3	5	9	5	
									6
									4
									4
									3
									4
									7
									7
									2
									3