









PUZZLE MADNESS

Daily Medium Train Tracks Puzzle for Sunday 24th January 2016

2	7	9	5	5	3	6	5	2	2	
										4
										6
										6
										5
										5
										9
										4
										2
										2
										3