










PUZZLE MADNESS

Daily Medium Train Tracks Puzzle for Tuesday 13th December 2016

4 9 4 4 5 5 4 7 2 3

										3
										3
										3
										5
										5
										5
										5
										7
										8
										3