
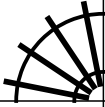








PUZZLE MADNESS

Daily Medium Train Tracks Puzzle for Sunday 21st February 2016

5 8 5 3 3 3 5 3 3

									2
									6
									5
									4
									4
									3
									2
									7
									5