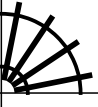

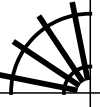
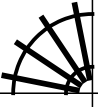

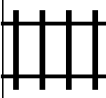





PUZZLE MADNESS

Daily Medium Train Tracks Puzzle for Saturday 28th May 2016

6	7	7	1	6	2	5	5	4	
									3
									6
									5
									4
									5
									6
									4
									3
									3
									4