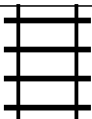




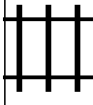
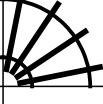
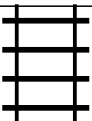





PUZZLE MADNESS

Daily Medium Train Tracks Puzzle for Friday 10th June 2022

1	5	6	4	4	4	5	6	6	2	
										1
										3
										6
										7
										5
										4
										7
										6
										4