
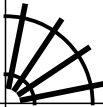
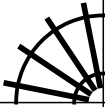


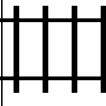
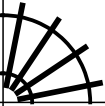






PUZZLE MADNESS

Daily Medium Train Tracks Puzzle for Friday 10th June 2022

1 5 6 4 4 4 5 6 6 2

										1
										3
										6
										7
										5
										4
										7
										6
										4