





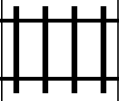




PUZZLE MADNESS

Daily Medium Train Tracks Puzzle for Saturday 30th November 2024

4 8 6 2 2 4 3 4 4

									5
									8
									3
									1
									2
									5
									5
									4
									4