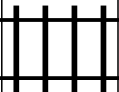









PUZZLE MADNESS

Daily Medium Train Tracks Puzzle for Saturday 1st June 2024

2 4 5 7 4 5 6 3 2

									6
									2
									2
									1
									6
									6
									4
									7
									4