
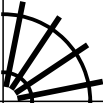

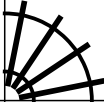








PUZZLE MADNESS

Daily Medium Train Tracks Puzzle for Saturday 15th June 2024

2 2 7 6 4 2 5 5 4 4

										2
										5
										7
										4
										3
										5
										7
										7
										1