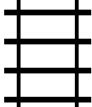



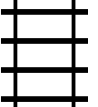






PUZZLE MADNESS

Daily Medium Train Tracks Puzzle for Saturday 22nd June 2024

4	5	6	4	5	4	3	1	6	
									2
									2
									5
									2
									5
									8
									5
									5
									4