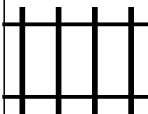
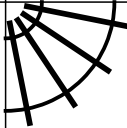
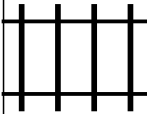
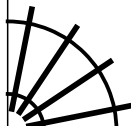




PUZZLE MADNESS

Daily Small Train Tracks Puzzle for Wednesday 22nd June 2016

1 5 4 3 3 3 3 1

								2
								3
								2
								6
								6
								4